## eppendorf

# CellXpert<sup>®</sup> CO<sub>2</sub> Incubators – Cut Costs & Deliver Results

### Save up to £6900 over five years with the new CellXpert CO<sub>2</sub> incubators

Did you know that running costs for a  $CO_2$  incubator easily excel its purchase price over time?

Often hidden, costs are significant for regular replacement of fan-associated HEPA-filters or UV lamps, loss of lab space because of low vessel capacity vs. footprint

Besides a biological safety cabinet and a microscope,  $CO_2$ incubators are standard equipment of every cell culture laboratory. Before a purchasing decision for a  $CO_2$  incubator is made, several factors must be considered carefully. One significant factor, especially in industrial segments with high economical pressure (e.g. Biotechnology or pharmaceutical companies), are the total costs of ownership that result from 24/7 operation of equipment like  $CO_2$ incubators.

Total costs of ownership regarding  $CO_2$  incubators can be separated into the following five main factors:

- > Vessel capacity: usable space vs. used lab space (footprint)
- > Expendable parts: regular replacement of HEPA filters or UV lamps
- > Gas consumption: CO<sub>2</sub> and N<sub>2</sub>
- > Future flexibility: adapting to changing needs and experimental setups

In addition to these cost factors, a  $CO_2$  incubator should reliably deliver cell culture results to reduce time to market or publication. Two additional factors are associated here:

- > Stable, homogeneous incubation atmosphere: avoid irreproducible, non-marketable results due to varying cellular responses
- > Reliable anti-contamination concept including easy cleaning: avoid significant lab downtime and sample loss due to contamination

Addressing all the above-mentioned aspects was a major focus in the development of CellXpert  $CO_2$  incubators – to ensure delivery of consistent cell culture results.

ratio, high gas consumption, or lack of flexibility for future lab needs. Also, increased lab downtime risk and potential sample loss due to unreliable contamination prevention can add significant costs. CellXpert CO<sub>2</sub> incubators provide answers to these challenges.



#### Vessel capacity: usable space vs. used lab space (footprint)

Cell culture laboratories are often tight in valuable space. They harbor bulky equipment like biological safety cabinets, fridges and  $CO_2$  incubators. Therefore, devices having a small footprint while providing a high usable space inside are most favorable to optimally utilize the valuable work space. Looking at  $CO_2$  incubators, several structural factors must be considered to evaluate and compare the usable space of different incubator models with the same theoretical volume (e.g. 100-200 L incubators which are most commonly used worldwide).

For  $CO_2$  incubators with direct heating like the CellXpert, only the space taken up by the internal racking system and the water tray must be subtracted from the theoretical volume (Figure 1). This results in a high usable space to footprint ratio compared to other heating technologies.

## eppendorf



**Figure 1:** Because of minimized internal parts (e.g. no fan), the CellXpert  $CO_2$  incubator offers significantly more usable volume in relation to the theoretical volume.

 $CO_2$  incubators with other heating technologies sacrifice a significant amount of usable space and/or take up more valuable lab space (Figure 2 and 3). For example,  $CO_2$  incubators with a fan-assisted heating technology include several additional interior parts: the fan itself, air ducts, HEPA filters etc. Also,  $CO_2$  incubators with a chamber surrounding air jacket for heating suffer from reduced usable space due to the chamber-in-chamber construction.

**Summary:** Due to its fanless design, the CellXpert  $CO_2$  incubator offers up to 25 % more usable space for more cell culture vessels in a small footprint.

### Expendable parts: regular replacement of HEPA-filters or UV lamps

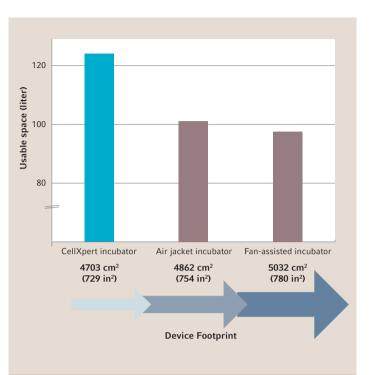
Some  $CO_2$  incubators have interior parts like fan-associated HEPA filters or UV lamps. These expandable parts must be replaced regularly for proper functionality. This can add significant costs to the initial purchasing price and should be calculated carefully before buying a CO<sub>2</sub> incubator.

For example, for  $CO_2$  incubators with fan-associated HEPA filters twice yearly replacement of this part is recommended to provide unobstructed airflow and atmosphere accuracy. Thus, the costs for HEPA-filters can easily add up to  $1000 \in (1100 \text{ USD})$  over five years – a fraction of an average  $CO_2$  incubator life time.

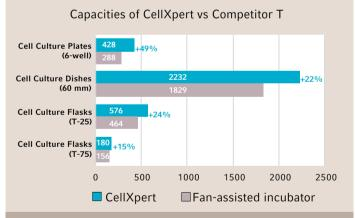
Similarly, other internal expendable parts e.g. UV lamps or reagents like  $H_2O_2$  that are used in some incubators for chamber disinfection (instead of a high-temperature cycle) also imply recurring costs for your incubator.

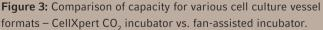
For the CellXpert  $CO_2$  incubator, there are no hidden recurring costs due to internal expendable parts.

**Summary:** The CellXpert  $CO_2$  incubator comes without internal expendable parts (e.g. fan-associated HEPA-filters or UV lamps).



**Figure 2:** Usable space in different 160-170 L  $CO_2$  incubators. Depending on the heating technology, the usable space inside the  $CO_2$  incubator can vary. The CellXpert offers significantly more usable vessel space while taking up less valuable lab space.





## eppendorf

### Gas consumption: CO<sub>2</sub> and N<sub>2</sub>

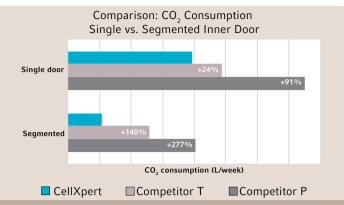
Often underrated, gas consumption ( $CO_2$  and  $N_2$  – depending on requirements) can be a significant cost factor and easily exceed the  $CO_2$  incubator purchase price (Figure 4 and 5). Every time you open the door of the  $CO_2$  incubator the atmosphere inside gets disturbed. Temperature, gas level and humidity need to equilibrate again to keep the cells in optimal conditions. This problem gets more pronounced, the more often and the longer the door is opened during the day. A smart regulated gas control, tight sealings, and precise production and fit of all door parts (clearance) are key factors to ensure low gas consumption and keep the atmosphere inside the  $CO_2$  incubator stable. With these features, the CellXpert can significantly reduce the costs for  $CO_2$  and  $N_2$  compared to other devices in the market (Figure 5, calculate gas savings and cylinder life with our <u>online calculator</u>).

In addition, segmented inner doors (Figure 6) are valuable means to protect the atmosphere inside the  $CO_2$  incubator and reduce disturbance of the cultured cells during door openings. Less  $CO_2$  (and occasionally  $N_2$ ) is needed to recover the inner atmosphere after opening and closing the small segmented door. In addition to cost savings, a segmented door can help to avoid microbial contaminations because less air-born contaminants can enter the  $CO_2$  incubator.

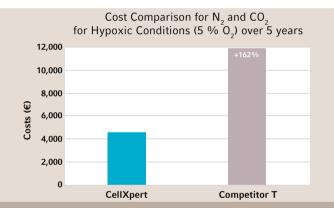
A segmented inner door reduces the running costs because less gas escapes when only a small inner door is opened compared to the unsegmented inner glass door. Of course, it is also dependent on the door production accuracy (clearance) and sealing quality how much gas can escape through the closed doors. A 4-segmented inner door of the CellXpert CO<sub>2</sub> incubator reduces the gas consumption to roughly 25 % of an unsegmented door (Figure 4). When working under hypoxic conditions the gas and cost savings with the segmented doors are even more pronounced (Figure 5).

For applications that require oxygen levels below ambient atmosphere (20-21%), an incubator with  $O_2$ -regulation is needed (also referred to as tri-gas or multi-gas incubator). Besides regulating  $CO_2$  these incubators reduce oxygen by supplying nitrogen to the chamber, thus suppressing the oxygen. The amount of  $N_2$  that is needed to constantly reduce atmospheric oxygen is generally much higher than the amount of  $CO_2$  needed to provide the typical 5% in the chamber. As  $N_2$  is usually much more expensive than  $CO_2$ , the CellXpert  $CO_2$  incubator with its smart gas control, accurate door construction (clearance), and sealing quality significantly reduces the costs for applications that require hypoxic/low  $O_2$  conditions (Figure 5).

**Summary:** Significant costs up to the multiple of the initial incubator investment costs can be saved with the CellXpert  $CO_2$  incubator by significantly reduced  $CO_2$  and  $N_2$  consumption.



**Figure 4:** The CellXpert significantly reduces gas consumption compared with other  $CO_2$  incubators. Segmented inner doors further reduce consumption (setpoints 5 %  $CO_2$  & 37 °C 3 door openings per day at 5 days a week)



**Figure 5:** Representative comparison of cost (setpoints 5 %  $CO_2 / 5 \% O_2$ , 37 °C, 3 door openings per day at 5 days a week , 4-segmented inner doors); Calculations based on typical prices for medium sized gas cylinders



**Figure 6:** Segmented inner doors significantly reduce gas consumption and the risk for contamination.



### Future flexibility: adapting to changing needs and experimental setups

Over an average  $CO_2$  incubator lifetime (15+ years), a laboratory set-up can change several times, especially in fast growing companies and ever-evolving fields of study. The experimental demands and the space in which to perform them change over time. CellXpert C170i  $CO_2$  incubators can be tailored according to changing needs. Apply the options and features needed when they are needed. This reduces costs by allowing upgrades and accessories to be added only when the tasks and scope demand them. The following options are available:

- > Door handle changeable in-field from right to left
- > Upgradeable O<sub>2</sub> control for hypoxic experiments (e.g. for stem cells or cancer research)
- > Pre-installed access ports for in-incubator experiments with user-validated devices
- > Water level monitoring
- > Relative humidity monitoring

**Summary:** The CellXpert  $CO_2$  incubator offers future flexibility for lab changes and changing experimental needs with various upgradeable options.

Want to learn more about the new family of Eppendorf CO<sub>2</sub> Incubators and compare with other manufacturers?

Visit: http://www.scientificlabs.co.uk/product/E6731000512

#### Your local distributor: www.scientificlabs.co.uk

Scientific Laboratory Supplies Wilford Industrial Estate Ruddington Lane Nottingham, NG11 7EP United Kingdom

England & Wales: +44 (0)115 982 1111 Scotland: +44 (0)123 643 1857 Northern Ireland: +44 (0)28 9262 1100 Republic of Ireland: +353 (0)1 4069 464 International: +44 (0)115 977 5060 East Africa: +254 (0)728 156294

www.eppendorf.com



Eppendorf®, the Eppendorf Brand Design, and CellXpert® are registered trademarks of Eppendorf AG, Germany. All rights reserved, including graphics and images. Copyright © 2020 by Eppendorf SE